

December 2022

Walla Walla Valley Real Estate Summary





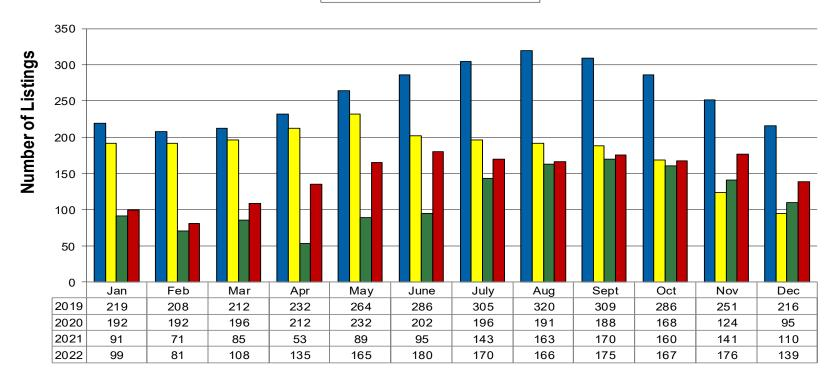
(509) 525-2151 Windermere Real Estate/Walla Walla





12 Month Residential Inventory Comparison - Single Family Homes

■2019 **■**2020 **■**2021 **■**2022





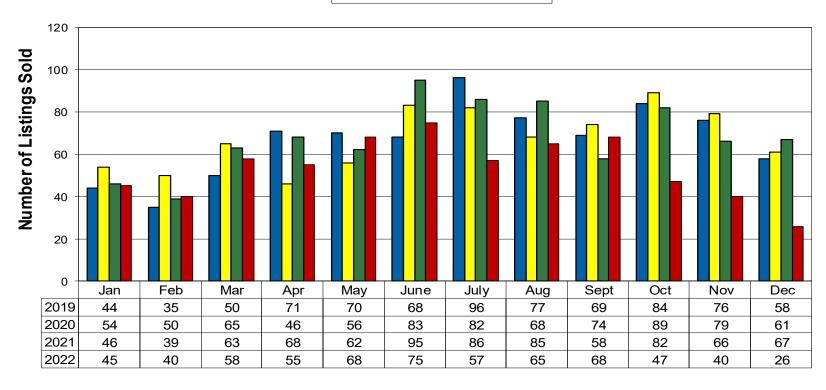
(509) 525-2151 Windermere Real Estate/Walla Walla





12 Month Residential Closing Comparison - Single Family Homes

■ 2019 ■ 2020 ■ 2021 **■** 2022

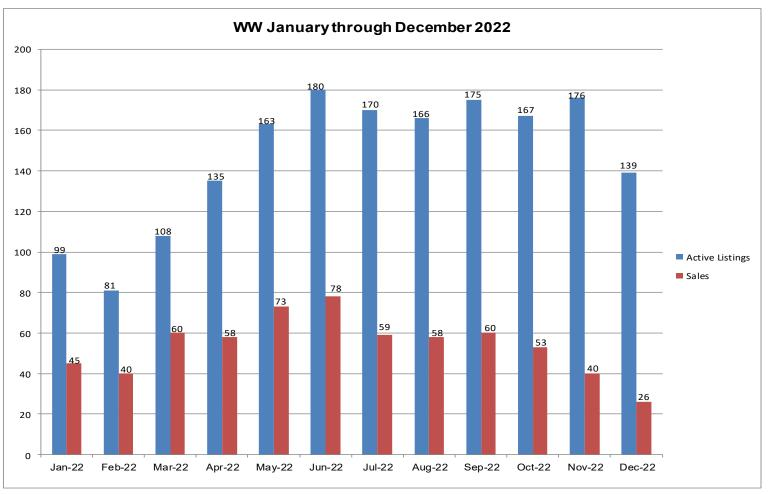




(509) 525-2151 Windermere Real Estate/Walla Walla









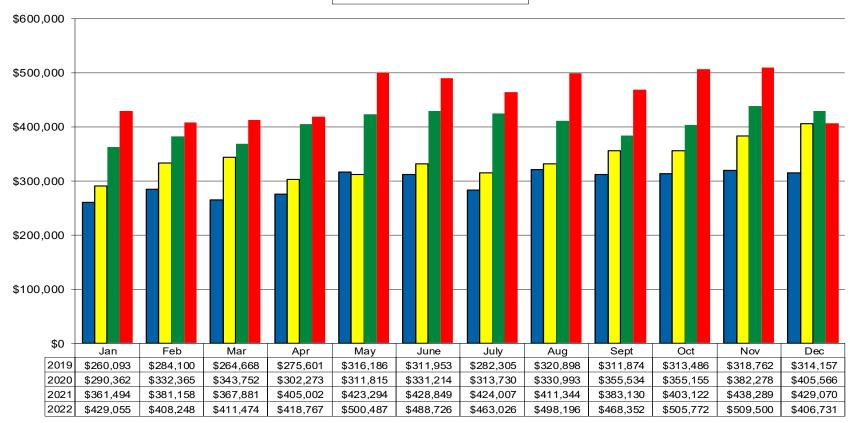
(509) 525-2151 Windermere Real Estate/Walla Walla





Monthly Average Residential Sales Price Single Family Homes

■2019 **■**2020 **■**2021 **■**2022





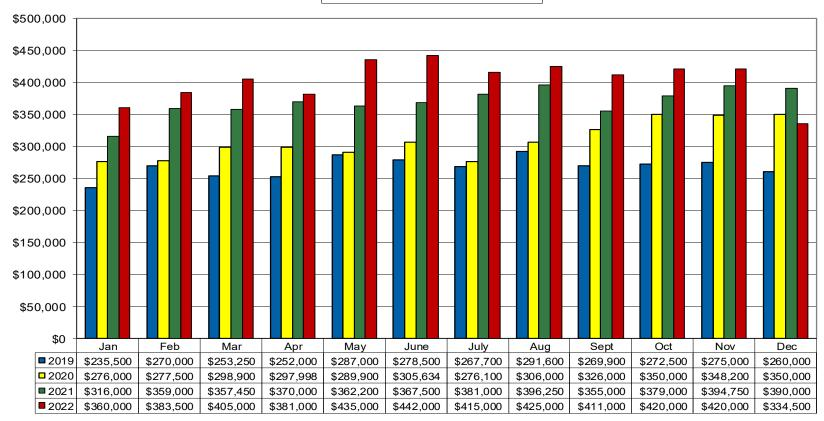
(509) 525-2151 Windermere Real Estate/Walla Walla





Monthly Median Residential Sales Price Single Family Homes

■2019 **■**2020 **■**2021 **■**2022



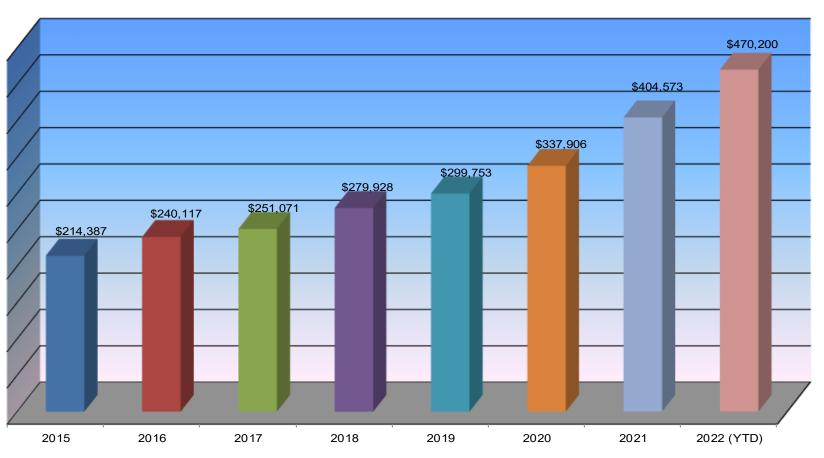


(509) 525-2151 Windermere Real Estate/Walla Walla





Walla Walla Valley Single Family Residential Homes Average Sales Price



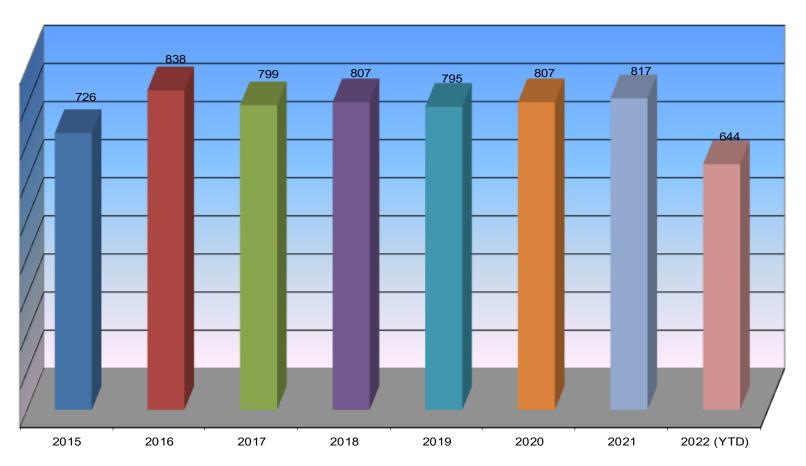


(509) 525-2151 Windermere Real Estate/Walla Walla





Walla Walla Valley Single Family Residential Homes Number of Sales





(509) 525-2151 Windermere Real Estate/Walla Walla

