

November 2019

# Walla Walla Valley Real Estate Summary



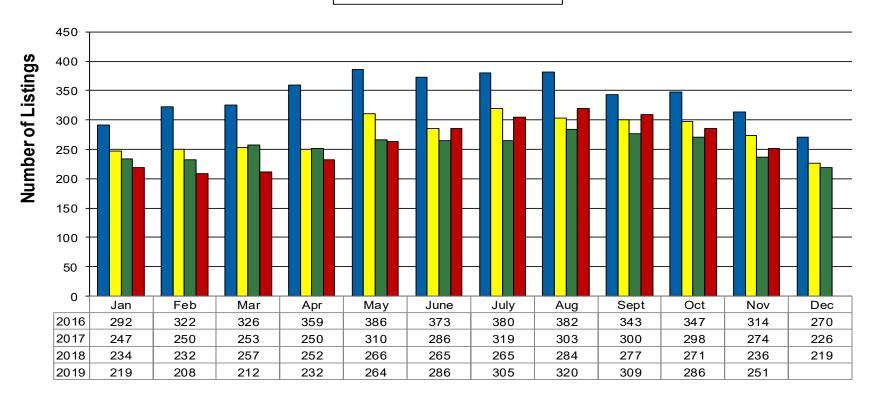


(509) 525-2151 Windermere Real Estate/Walla Walla



## 12 Month Residential Inventory Comparison - Single Family Homes

**■** 2016 **■** 2017 **■** 2018 **■** 2019





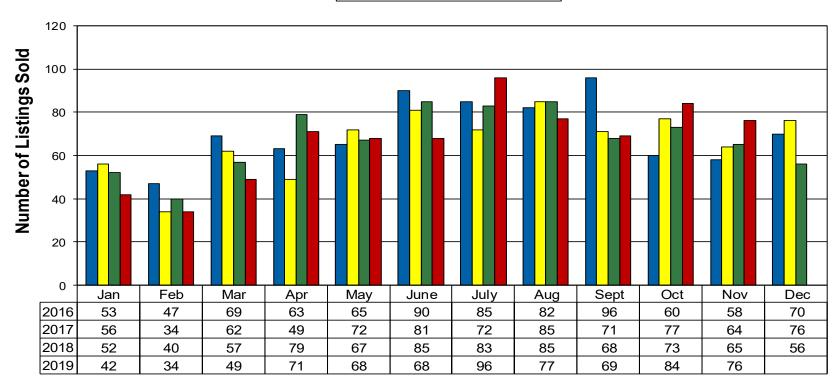
(509) 525-2151 Windermere Real Estate/Walla Walla





# 12 Month Residential Closing Comparison - Single Family Homes

■2016 ■2017 ■2018 ■2019

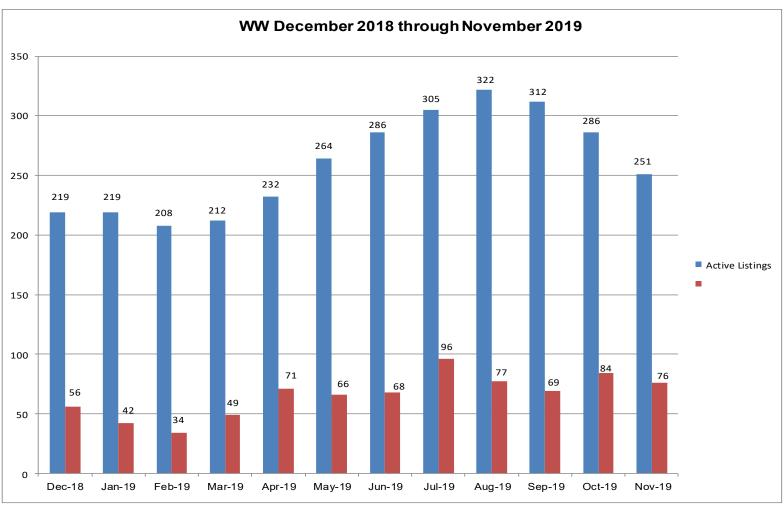




(509) 525-2151 Windermere Real Estate/Walla Walla









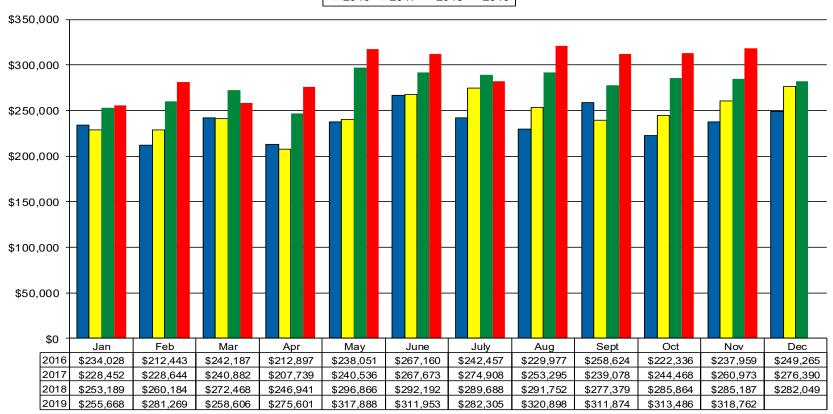
(509) 525-2151 Windermere Real Estate/Walla Walla





#### Monthly Average Residential Sales Price Single Family Homes

**■** 2016 **■** 2017 **■** 2018 **■** 2019





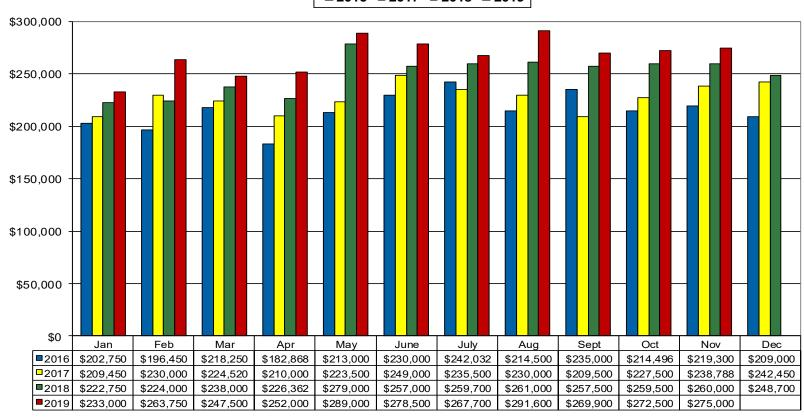
(509) 525-2151 Windermere Real Estate/Walla Walla





#### Monthly Median Residential Sales Price Single Family Homes

**■**2016 **□**2017 **■**2018 **■**2019



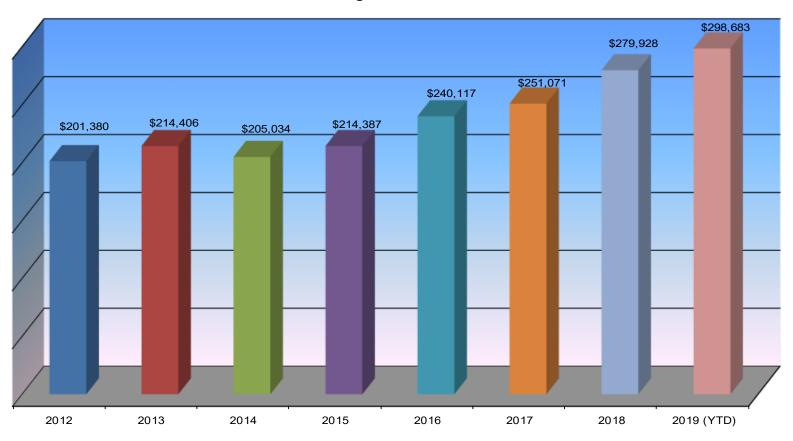


(509) 525-2151 Windermere Real Estate/Walla Walla





### Walla Walla Valley Single Family Residential Homes Average Sales Price



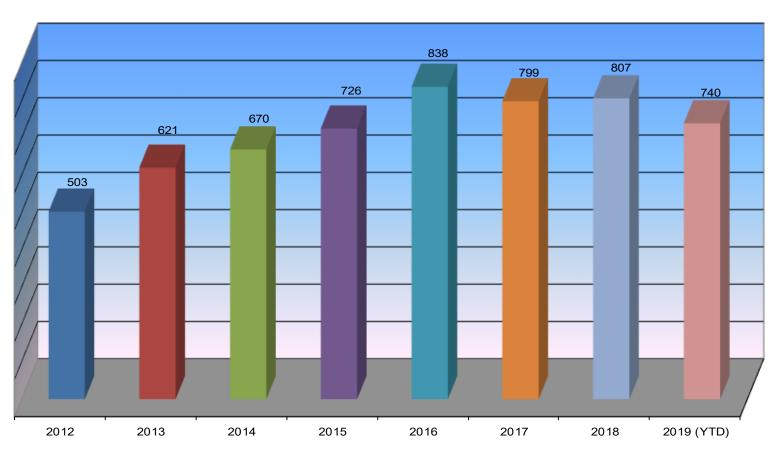


(509) 525-2151 Windermere Real Estate/Walla Walla





### Walla Walla Valley Single Family Residential Homes Number of Sales





(509) 525-2151 Windermere Real Estate/Walla Walla

