

November 2018

# Walla Walla Valley Real Estate Summary





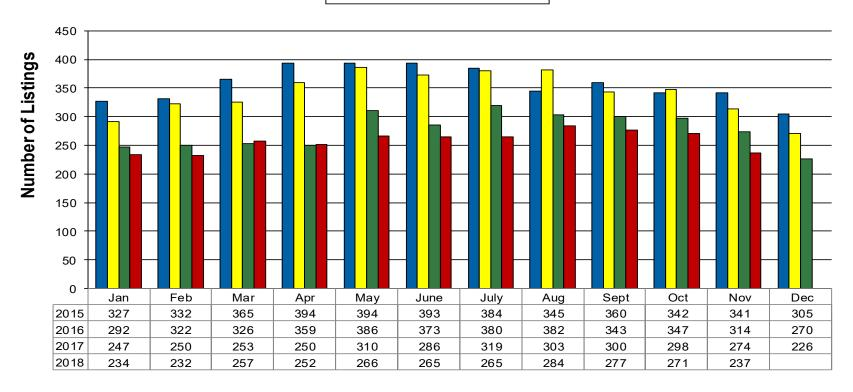
(509) 525-2151 Windermere Real Estate/Walla Walla





## 12 Month Residential Inventory Comparison - Single Family Homes

■2015 □2016 ■2017 ■2018





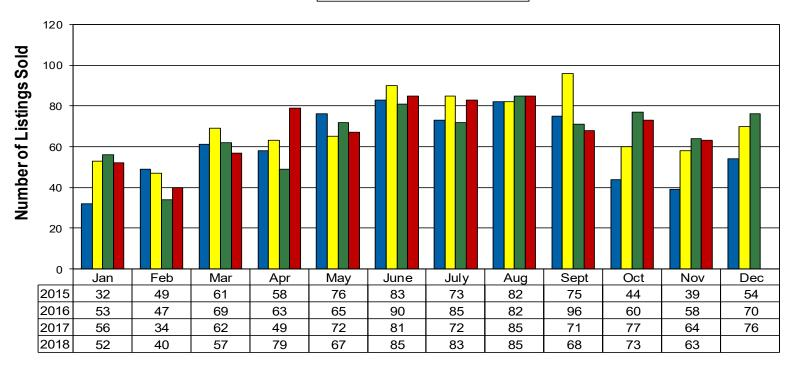
(509) 525-2151 Windermere Real Estate/Walla Walla





# 12 Month Residential Closing Comparison - Single Family Homes

■2015 □2016 ■2017 ■2018

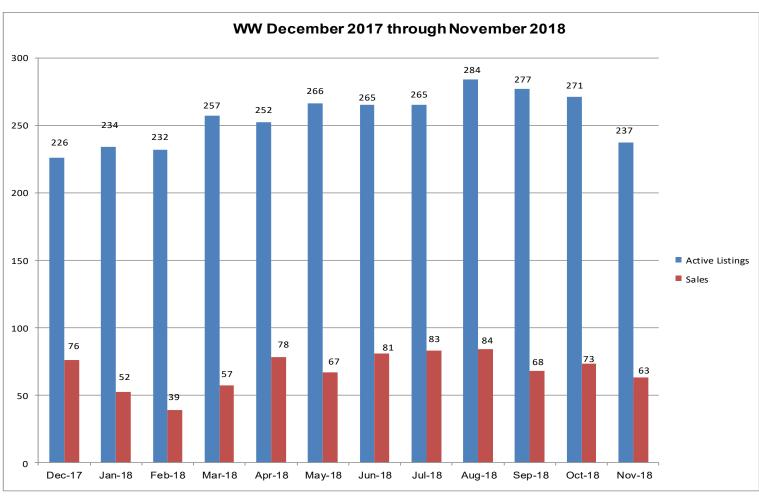




(509) 525-2151 Windermere Real Estate/Walla Walla









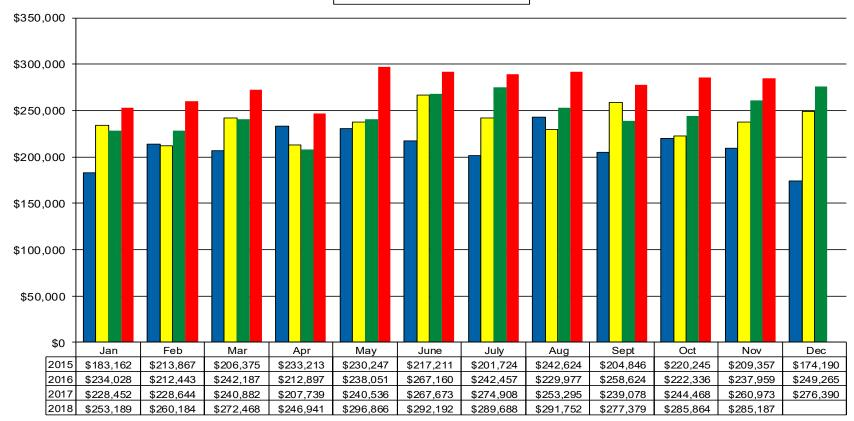
(509) 525-2151 Windermere Real Estate/Walla Walla





### Monthly Average Residential Sales Price Single Family Homes

**■**2015 **■**2016 **■**2017 **■**2018





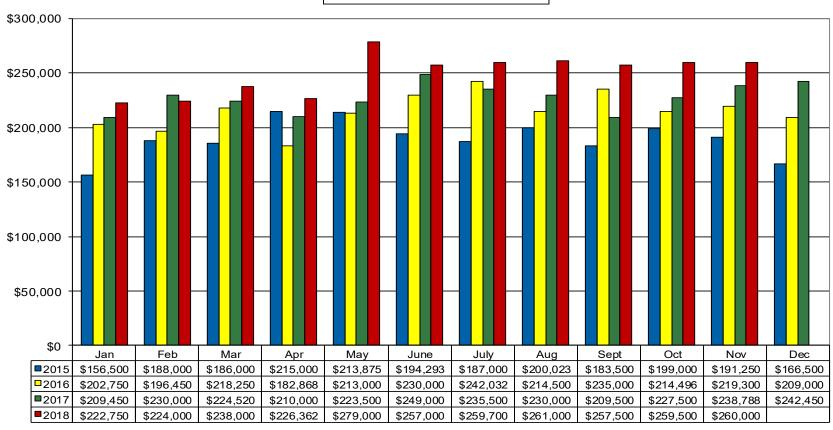
(509) 525-2151 Windermere Real Estate/Walla Walla





## Monthly Median Residential Sales Price Single Family Homes

**■** 2015 **□** 2016 **■** 2017 **■** 2018



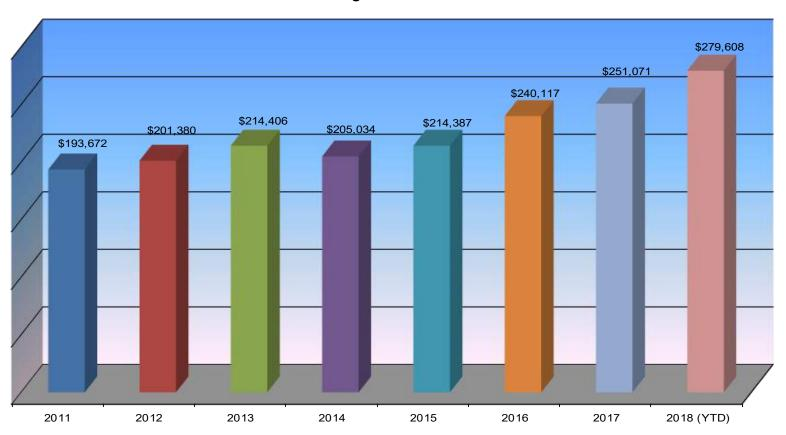


(509) 525-2151 Windermere Real Estate/Walla Walla





#### Walla Walla Valley Single Family Residential Homes Average Sales Price



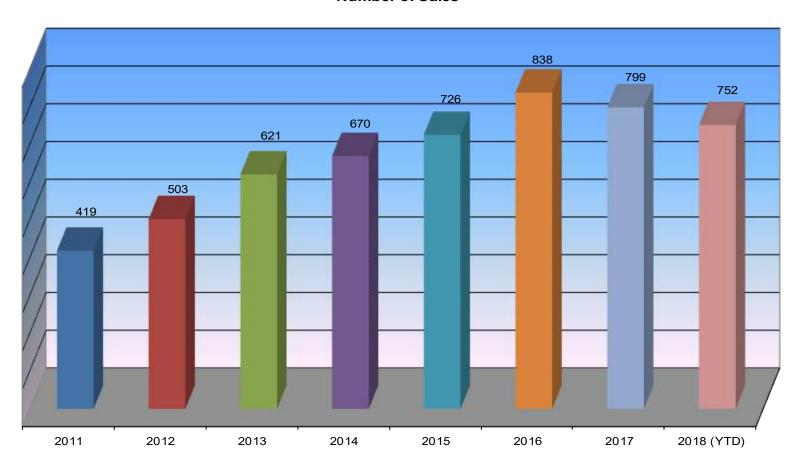


(509) 525-2151 Windermere Real Estate/Walla Walla





### Walla Walla Valley Single Family Residential Homes Number of Sales





(509) 525-2151 Windermere Real Estate/Walla Walla

